## Semiconductor Optical Amplifier Device (Booster Type)

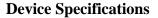
#### IPSAD1504 (1550nm)

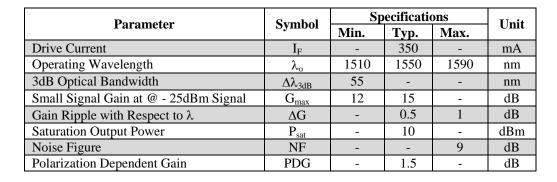
#### **Features**


- Wide Optical Bandwidth
- High Output Power
- Low Polarization Sensitivity
- MQW or Bulk Structure

## **Applications**

- Booster Amplifier
- Telecom and Datacom
- Loss Compensation





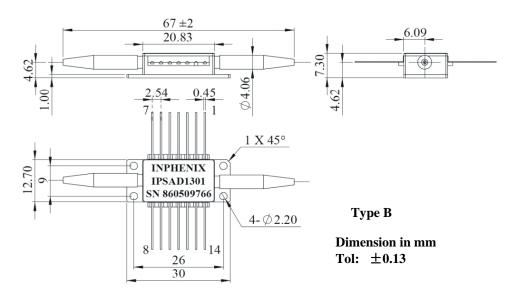




### **Absolute Maximum Ratings**

Parameter	Min.	Max.	Unit		
Operating Temperature	- 20	70	°C		
Storage Temperature	- 40	85	°C		
SOA Forward Current	-	500	mA		
SOA Reverse Voltage	-	2.5	V		
TEC Drive Current	-	1.5	A		
TEC Drive Voltage	=	3.6	V		
Thermistor Resistance	10kΩ @ 25°C				
SOA Chip Temperature Setting	25°C				
Fiber Type	SMF/PMF/MMF ClearCurve Fiber				
Fiber Jacket	250µm tight buffer with/without 900µm loose				
	tube, or 900µm tight buffer				
Package	14-pin Butterfly Type B or C				

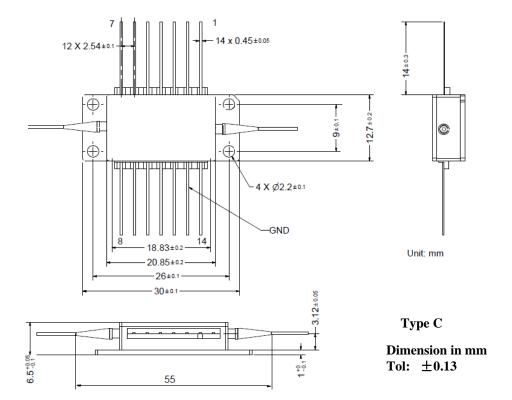
### **Package Dimensions**



#### **Pin Definition**

Pin	14-pin Butterfly		
1	TEC(+)		
2	NC		
3	Thermistor *		
4	Thermistor *		
5	NC		
6	NC		
7	NC		
8	NC		
9	NC		
10	SOA(+)		
11	SOA(-)		
12	NC		
13	Case		
14	TEC(-)		

Option: Pin 2 & Pin 5 for thermistor



#### **Pin Definition**

Pin	14-pin Butterfly
1	TEC(+)
2	NC
3	Thermistor *
4	Thermistor *
5	NC
6	NC
7	NC
8	NC
9	NC
10	SOA(+)
11	SOA(-)
12	NC
13	Case
14	TEC(-)

Option: Pin 2 & Pin 5 for thermistor

#### **Part Numbering System**

	IPS	SADXXXX	$\Box$		
Model: IPSADXXXX: SOA	Device				
Package: 5: 14-pin Butterfly, T 6: 14-pin Butterfly, T	• •				
Fiber Type: 1: SM fiber 2: PM fiber	3: MM fiber 8: SM ClearC	Curve fiber*			
<b>Jacket Type:</b> 1: 900μm 2: 250μm					
<b>Connector Type:</b>					
0: No Connectors 3: FC/APC 4: FC/UPC 7: SC/APC					

**Example:** IPSAD1301-5110: 1310nm SOA in 14-pin Butterfly Package with  $900\mu m$  SM Fiber with no Connectors.

\* SM ClearCurve fiber is not available on IPSAD0801, IPSAD0901 and IPSAD0902 products.

#### **Corporate Office**

8: SC/UPC

250 North Mines Rd Livermore, CA 94551 Tel: 925.606.8809 Fax: 925.606.8810 www.inphenix.com sales@inphenix.com

All information contained herein is believed to be accurate and is subject to change without notification. No responsibility is assumed. Please contact InPhenix for more information. InPhenix and the InPhenix logo are trademarks of InPhenix Inc. All rights are reserved.